





224en05

DOUBLE ENTRY SYSTEM

MODULE - II Journal and Other Subsidiary Books



Notes

As stated earlier, in accounting, transactions are recorded in a systematic manner. But then what is that system. The system of accounting which has universal application is termed as, double entry system. This system is based on the basic concept of accounting i.e. dual aspect concept. In this lesson you will learn about double entry system of accounting, accounts and their types, accounting vouchers and method of preparing the vouchers.



OBJECTIVES

After going through this lesson you will be able to:

- state the meaning of double entry systems of book keeping;
- explain the advantages and limitations of double entry system;
- classify the accounts in different catagories;
- know the rules for debit and credit;
- identify the source documents;
- understand the meaning of accounting vouchers;
- understand the different types of vouchers and
- know the method of preparation of voucher.

5.1 MEANING OF DOUBLE ENTRY SYSTEM OF BOOK-KEEPING

The double entry system of bookkeeping can be defined as the system of recording transactions having two fundamental aspects - one involving the receiving of a benefit and the other giving the benefit - in the same set of books. In this theory, as the two fold aspects of each transaction are recorded, therefore it is called 'double entry system'.

As per dual aspect concept of accounting every transaction involves two aspects, an aspect of receiving and an other aspect of giving. One who receives is a debtor and one who gives is a creditor. Under the double entry system, both the aspects of giving and receiving are recorded in terms of accounts. The account which





MODULE - II

Journal and Other Subsidiary Books



receives the benefit is debited and the account which gives the benefit is credited. It is the ultimate result of this system that every debit must have corresponding credit and vice versa thus, on any particular day the total of the debit entries and the credit entries on the various accounts must be equal.

For example, we bought machinery of ₹ 30,000 for business. It has brought two changes, machinery increases by ₹ 30,000 and cash decreases by an equal amount. While recording this transaction in the books of accounts, both the changes must be recorded. In accounting language, these two changes are termed as "a debit change" & "a credit change". Here machinery account will be debited and cash account will be credited.

Thus, we see that for every transaction there will be two entries, one debit entry and another credit entry. For each debit there will be a corresponding credit entry of an equal amount. Conversely, for every credit entry there will be a corresponding debit entry of an equal amount. So, the system under which both the changes in a transaction are recorded together, one change is debited, while the other change is credited with an equal amount, is known as double entry system of book- keeping. Double entry system is based on the principle that "Every debit has a credit and every credit has a debit."

5.2 ADVANTAGES & LIMITATIONS OF DOUBLE ENTRY SYSTEM

The main advantages of double entry system of book keeping are as follows:

- 1. The nominal aspects of transactions being recorded make it possible to prepare Trading and Profit and Loss Account from which the Gross Profit and Net Profit earned by the business during a particular period can be easily ascertained.
- 2. As all personal accounts of debtors and creditors as well as real accounts are kept, it is possible to prepare Balance Sheet.
- 3. The transactions being recorded in the most scientific and systematic way give the most reliable information of business.
- 4. It prevents frauds because doing alterations in any account becomes difficult.
- 5. It enables the trader to compare the different items, such as sales, purchases, opening stock and closing stock of one period with similar items of preceding period and the trader may thus, know whether his business is progressing or not.
- 6. Trial balance can be prepared on any day to prove the arithmetical accuracy of accounting records.







The main limitations of double entry system of book keeping are as follows:

- 1. This system requires the maintenance of a number of books of accounts which is not practical in small concerns.
- 2. This system is costly because a number of records are to be maintained.
- 3. There is no guarantee of absolute accuracy of the books of accounts inspite of agreement of the trial balance.



INTEXT QUESTIONS 5.1

Complete the sentences:

1.	The Double entry theory of book-keeping is a system of recording				
	transactions having				
ii.	One who receives is a and who gives is a				
iii.	The Double entry system prevents frauds by not rendering				
iv.	There is of absolute accuracy of the books of accounts				
	inspite of agreement of trial balance.				

5.3 MEANING AND CLASSIFICATION OF ACCOUNTS

An accounting system records, retains and reproduces financial information relating to financial transaction flows and financial position. Financial transaction flows encompass primarily inflows on account of incomes and outflows on account of expenses. Elements of financial position, including property, money received, or money spent, are assigned to one of the primary groups i.e. assets, liabilities, and equity.

Within these primary groups each distinctive asset, liability, income and expense is represented by its respective "account". An account is simply a record of financial inflows and outflows in relation to the respective asset, liability, capital, income and expense. It is a record of all business transaction relating to a particular person or item. In accounting we keep a separate record of each individual, asset, liabilities, expense or income. The place where such a record is maintained is termed as an 'Account'. Such as the Account of Madan, the Account of Brij, the Account of Building, the Account of Rent, the Account of Discount and likewise. All transactions entered into with Madan will be recorded in the Account of Madan and similarly, all transactions relating to Brij will be recorded in the Account of Brij. Thus, an account is a systematic record of transactions pretaining to a particular item or person, which can be measured in terms of money during a particular period of time. Account is a head under which particular type of transactions are consolidated, classified and recorded. Example: A sales account is opened for recording the sales of goods or services. Similarly expenses during the financial period are

MODULE - II

Journal and Other Subsidiary Books



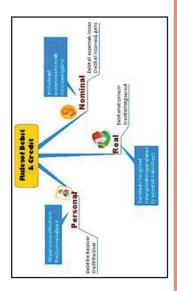
Notes






Journal and Other Subsidiary Books







Double Entry System

recorded using the respective expense accounts. The account may be classified in two ways:

- i. Traditional classification
- ii. Modern classification.

Classification of Accounts Based on Nature or Traditional Classification

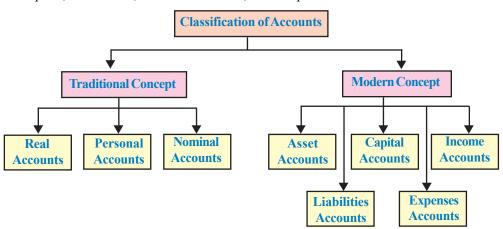
On the basis of their nature accounts are of the following three types:

- i) Personal Accounts: Accounts in the name of individuals or group of individuals are called personal accounts e.g. Ramesh, Mahesh, M/s M.K. Computers etc.
- ii) Nominal Accounts: Accounts of expenses or losses incomes or gains are called nominal accounts e.g. wages paid, commission received etc.
- **Real Accounts:** Accounts of assets are called real accounts e.g. building, furniture etc.

Modern Classifications

On the basis of this classification accounts are divided into five catagories as given below:

i. Capital, ii. Assets, iii. Liabilities, iv. Expenses and v. Income



- The further classification of accounts is based on the periodicity of their inflows or outflows in the context of the accounting year.
- Income is immediate inflow during the accounting year.
- Expense is the immediate outflow during the accounting year.
- An asset is a long-term inflow with implications extending beyond the financial period.
- Liability is long term outflow with implications extending beyond the financial period.

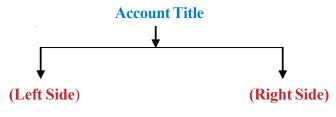


5.4 RULES OF ACCOUNTING (DEBIT AND CREDIT)

Using Debit and Credit

In Double Entry accounting both the aspects of the transaction are recorded. Every transaction has two aspects according to this system, both the aspects are recorded. If the business acquires something, it must have been acquired by giving something else. While recording each transaction, the total amount debited must be equal to the total amount credited. The terms 'Debit' and 'Credit' indicate whether the transaction is to be recorded on the left hand side or right hand side of the account. In its simplest form, an account looks like the English Language Letter 'T'. Because of its shape, this simple form of account is called T-account. You must have observed that the T format has a left side and a right side for recording increases and decreases in the item. This helps in ascertaining the ultimate position of each item at the end of an accounting period. For example, if it is an account of a supplier, all goods/materials supplied shall appear on the right (Credit) side of the Supplier's account and all payments made on the left (debit) side.

In a 'T' account, the left side is called debit (usually abbreviated as Dr.) and the right side is known as credit (as usually abbreviated Cr.).



Specimen of T-account

Rules of Accounting

All accounts are divided into five categories for the purpose of recording of the business transactions:

(i) Assets,

(ii) Liability,

(iii) Capital,

(iv) Expenses/Losses, and

(v) Revenues/Gains.

Two Fundamental Rules are followed to record the changes in these accounts:

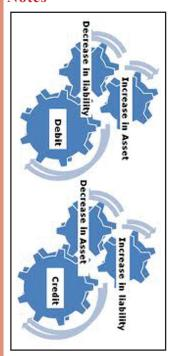
- $1. \hspace{1.5cm} \hbox{For recording changes in Assets/Expenses/Losses} \\$
 - "Increase in Asset is debited, and decrease in Asset is credited."
 - "Increase in Expenses/Losses is debited, and decrease in Expenses/Losses is credited."
- 2. For recording changes in Liabilities, Capital and Revenue/Gains
 - "Increase in Liabilities is credited and decrease in Liabilities is debited."
 - "Increase in Capital is credited and decrease in Capital is debited."

MODULE - II

Journal and Other Subsidiary Books



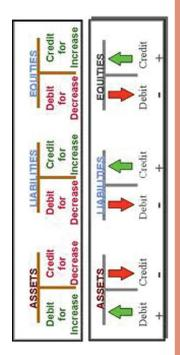
Notes





Journal and Other Subsidiary Books



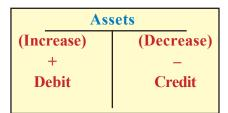


Double Entry System

"Increase in Revenue/Gains is credited and decrease in Revenue/Gain is debited".

The rules applicable to the five kinds of accounts are summarised in the following chart:

Rules of Accounting



Expenses/Losses					
(Increase)	(Decrease)				
+	_				
Debit	Credit				

Capital				
(Decrease)	(Increase)			
-	+			
Debit	Credit			

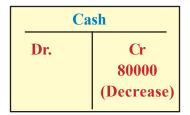
Liabilities				
(Decrease)	(Increase)			
_	+			
Debit	Credit			

Revenue/Gains				
(Decrease)	(Increase)			
_	+			
Debit	Credit			

I. Analysis of Rule Applied to Assets Accounts

Rohit Purchased Furniture for ₹80,000.

Analysis of Transaction : In this transaction, the two affected accounts are Cash account and Furniture account. Cash account is an assets account and has decreased. As per rule if asset decreases the affected account is credited, so cash account should be credited. Furniture is also an asset and it has increased. As per rule if asset increases the affected account is debited thus, furniture account is to be debited.



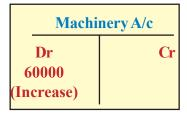
Furniture				
Dr	Cr			
80000				
(Increase)				

II. Analysis of Rule Applied to Liabilities Accounts

Purchased Machinery for ₹ 60,000 on credit from M.B. Machinery Mart.

Analysis of Transaction : In this transaction, the two affected accounts are machinery and M.B. Machinery Mart. Machinery is an asset, an asset has increased therefore, machinery account is debited. M.B. Machinery Mart is the creditor on account of supply of machinery and constitutes the liability for the buying firm which has increased. Rule is that on increase of liability the concerned liability account is credited and vice-versa, therefore M.B. Machinery Mart A/c is credited.



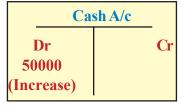


M.B.Machinery Mart A/c				
Dr	Cr			
	60000			
	(Increase)			

III. Analysis of Rule Applied to Capital Accounts

Cash of ₹ 50,000 introduced in business as Capital by Suman Sharma.

Analysis of Transaction : In this transaction, the two affected accounts are Cash account and Suman Sharma [Capital account]. Cash is an asset which increase when invested in business as per rule if an asset increases it is debited therefore cash account will be debited. Suman Sharma invested capital which increase the capital account, and as per rule if capital increases it is credited therefore capital account will be credited.

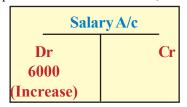


Capital A/c				
Cr				
50000				
(Increase)				

IV. Analysis of Rule Applied to Expenses/Losses Accounts

Paid ₹6000 to the employees as Salary.

Analysis of Transaction: In this transaction, the two affected accounts are Salary account and Cash account. Salary account is an expense and has increased. As per rule if expenses increase it will be debited. Cash is an asset and has decreased, as per rule if assets decrease, it will be credited.

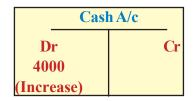


Cash A/c			
Dr	Cr		
	6000		
	(Decrease)		

V. Analysis of Rule Applied to Revenue/Profit Accounts

Received interest for the month ₹4000.

Analysis of Transaction : In this transaction, the two affected accounts are Interest and Cash. Interest is an item of Income and Cash an item of asset, as per rule if revenue increases it will be credited and if asset increases it will be debited.



Interest A/c			
Dr	Cr		
	4000		
	(Increase)		

ACCOUNTANCY 57

MODULE - II

Journal and Other

Journal and Other Subsidiary Books



Notes



Journal and Other Subsidiary Books



i.	On the basis of traditional classification	n accounts can be classifie		
	as –			
	a) b)	c)		
ii.	On the basis of Modern classification acco	ounts can be classified as:		
	a) b)	c)		
	a) b) d) e)			
 111.	is immediate inflow while is			
	immediate outflow.			
iv.	Increase in assets is	and decrease in Asset is		
V.	Left hand side of an account is called _	and right hand		
	side of account is called			

Π. ch

Type of Account

		-J P	1	ı	ı	
Na	Name of Account		Liability	Capital	Revenue	Expense
i.	Wages					
ii.	Building					
::: 111.	Cash					
iv.	Gupta (Supplier)					
V.	Sharma (Owner)					
vi.	Sugam (Customer)					
vii.	Interest received					
viii.	Commission Earned					
iX.	Discount allowed					
X.	Rent Paid					

Illustration 1

From the following transactions, state the titles of the accounts that will be affected, types of the accounts and the account to be debited and the account to be credited:



Transaction	₹
1. Ankur started business with cash	6,00,000
2 Purchased goods for cash	80,000
3. Paid salaries	10,000
4. Sold goods to Rohit on credit	60,000
5 Office machine purchased for cash	2,000
6 Ankur took loan from Bank	30,000
7 Ankur received commission	4,000
8. Paid for printing and stationary	500
9. Paid rent	6,000
10 Received cash from Rohit a debtor	60,000

Solution

Tran. No.	Name of Accounts		Type of Accounts		Rules applicable to A/cs in Debit/Credit items of Increase/Decrease	
	1	2	1	2	1	2
1	Cash	Capital	Asset	Capital	Cash (Increase)	Capital (Increase)
2	Purchases	Cash	Expense	Asset	Purchase (Increase)	Cash (Decrease)
3	Salaries	Cash	Expense	Asset	Salaries (Increase)	Cash (Decrease)
4	Rohit	Sales	Asset (Debtor)	Revenue	Rohit (Increase)	Sales (Increase)
5	Office machine	Cash	Asset	Asset	Office machine (Increase)	Cash (Decrease)
6	Cash	Bank Loan	Asset	Liability	Cash (Increase)	Bank Loan (Increase)
7	Cash	Commission	Asset	Revenue	Cash (Increase)	Commission (Increase)

MODULE - II

Journal and Other Subsidiary Books



Notes





Journal and Other Subsidiary Books



Double Entry System

8	Printing & Stationary	Cash	Expense	Asset	Printing and Stationery (Increase)	Cash (Decrease)
9	Rent	Cash	Expense	Asset	Rent (Increase)	Cash (Decrease)
10	Cash	Rohit	Asset	Asset	Cash (Increase)	Rohit (Decrease)

5.5 SOURCE DOCUMENTS

Accounting process begins with the origin of a business transaction and is followed by analysis of such transaction. First, there should be a document showing that an accounting event took place. Such a document is usually called a source document. Source documents serve as a basis for an accounting entry. Source documents are documents on the basis of which the accountants record accounting transactions. Source documents are also called as business documents. Some examples of source documents are invoices, material requisition forms, bank statements, cash memos, receipts etc.

Each transaction in a business is supported by the documentary evidence, which are considered source documents. Examples of source documents are an invoice shows sale of goods on credit, a Cash Memo shows cash sales and the receipt issued by the payee shows the transaction against cash payment etc. Thus, documents which facilitate evidence of the transactions are known as the source documents. These are the primary evidence in support of the concerned business transactions, and are also termed as vouchers. Vouchers may be divided into two categories (a) Supporting vouchers and (b) Accounting vouchers.

Supporting Vouchers

The vouchers which support the business transactions are called supporting vouchers. Examples of supporting vouchers are: Rent receipt, Cash memo invoice etc

Accounting Vouchers

These are the source documents on the basis of which transactions are recorded in the books of accounts. Accounting vouchers are the written documents containing the analysis of business transactions for accounting and recording purposes prepared by the accountants on the basis of supporting vouchers and signed by another authorised person.

Features of an Accounting Voucher are as follows:

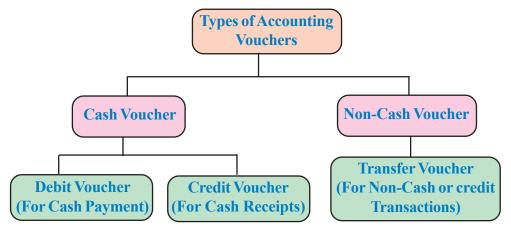
- 1. It is a written document.
- 2. It is the base for entries in the books of accounts.



- 3. It is prepared on the basis of evidence of the transaction.
- 4. It contains analysed information of a transaction so that the concerned accounts could be debited and credited.
- 5. It is prepared by an accountant and countersigned by the authorised signatory.

5.6 TYPES OF ACCOUNTING VOUCHERS

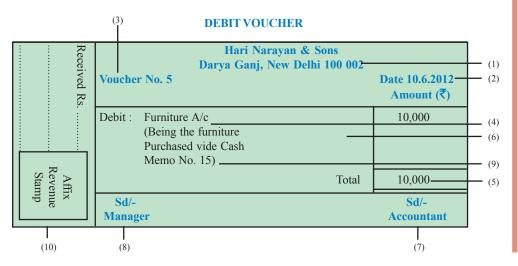
Accounting vouchers may be classified as cash vouchers and non-cash vouchers. There are two types of cash vouchers) debit vouchers and ii) credit vouchers. The non-cash vouchers are also called as transfer vouchers.



Debit Voucher

Debit Vouchers are prepared for recording of transactions involving cash payments only. Cash payments in the business are made on account of Payment to creditors, Purchases of goods, Purchases of assets, Repayment of loans, Depositing cash into Bank, Drawings & advances and expenses etc.

In case of all cash payments, one aspect is cash and the other is either the party to whom the payment is made, or an expense or an item of property for which the payment is made. A format of debit voucher is as follows:



MODULE - II

Journal and Other Subsidiary Books



Notes





Journal and Other Subsidiary Books



A Debit Voucher gives the following information:

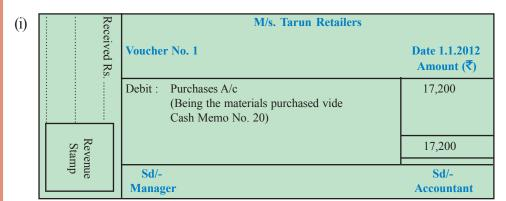
- 1. Name and Address of the Organisation.
- 2. Date of Preparing the Voucher.
- 3. Accounting Voucher Number.
- 4. Title of the Account Debited.
- 5. Net Transaction Amount.
- 6. Narration, i.e., a brief decription of the transaction.
- 7. Signature of the Person Preparing it.
- 8. Signature of the Authorised Signatory.
- 9. Supporting Voucher Number.
- 10. A Document in lieu of the Supporting Voucher.

Illustration 2

The following transactions took place in M/s. Tarun Retailers. Prepare debit voucher:

2012		₹
Jan. 1	Bought materials for cash vide Cash Memo No. 20	17,200
Jan. 5	Wages paid for the month of December 2011, wide	
	Wage Sheet No. 35	5,000

Solution:



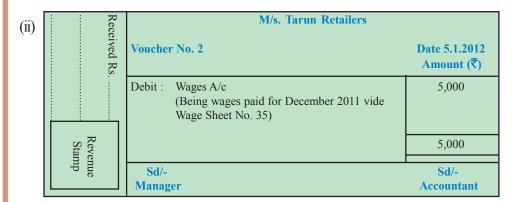




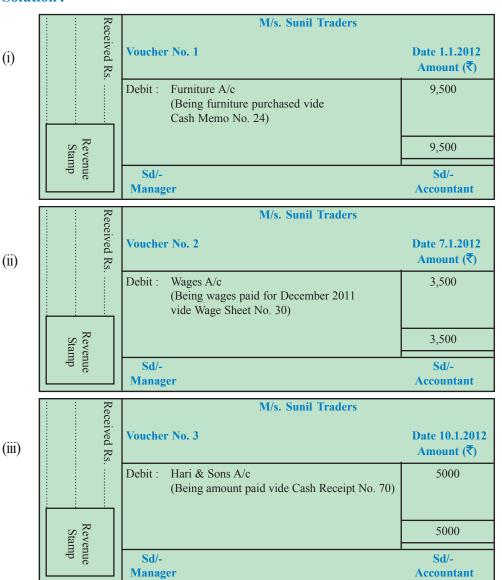



Illustration 3

The following transactions took place in M/s. Sunil Traders. Prepare debit vouchers:

2012		₹
Jan. 1	Bought furniture from Relax Furniture for cash vide	
	Cash Memo No. 24	9,500
Jan. 7	Wages paid for the month of December, 2011, vide	
	Wage Sheet No. 30	3,500
Jan. 10	Paid cash to Hari & Sons A/c vide Cash Receipt No. 70	5,000
Jan. 15	Paid for Postage	720

Solution:







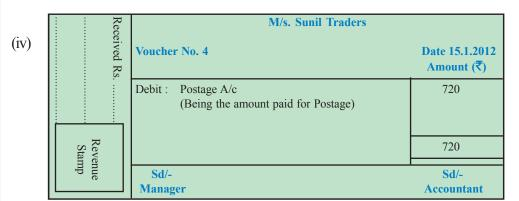




Journal and Other Subsidiary Books




Double Entry System



Credit Vouchers

These vouchers are prepared for recording of transactions involving only cash receipts. Cash receipts in the business take place on account of Cash sales of goods, Cash receipts from debtors, Cash sales of assets, Cash withdrawn from bank for office use, Revenue income like interest, rent etc. received in cash, Loan taken and Receipts of advances etc.

In all cash receipts, one aspect is cash and the other is either person or party from whom cash is received or item of revenue on account of which cash is received or the property on the sale of which cash is received. A format of credit voucher is as follows:



The Credit Voucher gives the following information:

- 1. Name and Address of the Organisation.
- 2. Date of Preparing the Voucher.
- 3. Accounting Voucher Number.
- 4. Title of the Account Credited.
- 5. Net Amount of the Transaction.
- 6. Narration, *i.e.*, a brief description of the transaction.





- 7. Signature of the Person Preparing it.
- 8. Signature of the Authorised Signatory.
- 9. Supporting Voucher Number.

Illustration 4

Prepare Credit Vouchers from the source vouchers of M/s. M.K. Computers, Paschim Vihar, New Delhi based on the following transactions:

2012		₹
May 5	Sold Hard diskes for cash vide Cash Memo No. 10	72,000
May 16	Sold old Computer Monitor for cash vide cash	
	Memo No. 34	13,000
May 30	Withdrawn cash from Bank for office use vide	
	cheque No. 300407	8,700

Solution:

(i)	M.K. Computers Paschim Vihar, New Delhi	
	Voucher No. 1	ate : 5.5.2012 Amount (₹)
	Credit: Sales A/c (Being the amount of Cash Sales vide Cash Memo No. 10)	72,000
	Cash Memo No. 10)	
	Sd/- Manager	Sd/- Accountant

(ii)	M.K. Computers Paschim Vihar, New Delhi	
	Voucher No. 2 Da	ate: 16.5.2012 Amount (₹)
	Credit: Old Computer Monitors A/c (Being old Computer Monior sold for cash vide Cash Memo No. 10)	13,000
	Casii Menio No. 10)	13,000
	Sd/- Manager	Sd/- Accountant

MODULE - II

Journal and Other Subsidiary Books



Notes





Journal and Other Subsidiary Books



Double Entry System

M.K. Computers Paschim Vihar, New D	elhi
Voucher No. 3	Date: 30.5.2 Amount
Credit: Bank A/c (Being Cash withdrawn from Bank vide Cheque No. 300407)	8,700
Специе 110. 500407)	8,700
Sd/-	Sd/-
Manager	Accountar

Illustration 5

Prepare Credit Vouchers from the following information, gathered from supporting vouchers of M/s. Genius Leather Stores, Meerut.

	2012		₹
(i)	July 5	Received cash from Sohan & Co. on Account	
		vide cash receipt No. 35	12,000
(ii)	July 10	Commission received vice cash receipt No. 74	3,500
(iii)	July 15	Sold leather purses for cash vide	
		Cash Memo No. 412	4,500
(iv)	July 24	Sold two old leather colouring machines vide	
		Cash Memo No. 3714	12,500

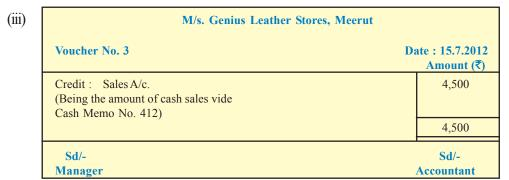
Solution:


(i)	M/s. Genius Leather Stores, Meerut	
	Voucher No. 1	ate : 5.7.2012 Amount (₹)
	Credit: M/s. Sohan & Co. (Being Cash received on account from Sohan & Co. vide cash receipt No. 35)	12,000
		12,000
	Sd/-	Sd/-
	Manager	Accountant

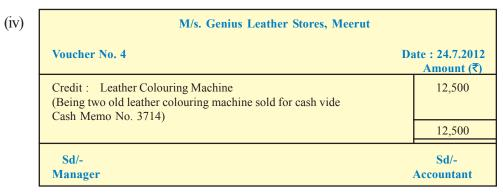
(ii)	M/s. Genius Leather Stores, Meerut	
	Voucher No. 2 Da	nte : 10.7.2012 Amount (₹)
	Credit: Commission A/c. (Being the amount of commission received vide cash receipt No. 74)	3,500
	•	3,500
	Sd/-	Sd/-
	Manager	Accountant







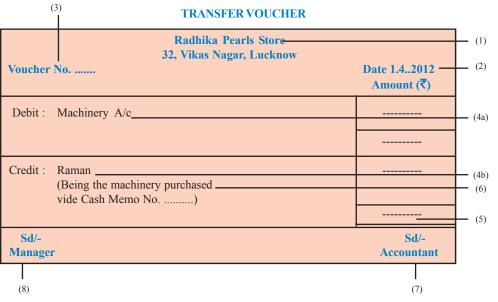




Transfer Voucher or Non Cash Voucher

Non cash vouchers refer to vouchers prepared for transactions not involving cash. They are also called transfer vouchers. The transfer vouchers are prepared to record non-cash transactions of the business involving Credit sales, Credit purchases, Depreciation on assets, Return of goods purchased on credit, Bad debts, Return of goods sold on credit etc.

These vouchers are prepared both in debit and credit forms simultaneously. A format of Transfer Voucher is given as follows:







Journal and Other Subsidiary Books



A Non-Cash Voucher gives the following information:

- 1. Name and Address of the Organisation.
- 2. Date of Preparing Voucher.
- 3. Accounting Voucher Number.
- 4. (a) Title of the Account Debited.(b) Title of the Account Credited.
- 5. Net Transaction Amount.
- 6. Narration, i.e., a brief description of the transaction.
- 7. Signature of the Person Preparing it.
- 8. Signature of the Authorised Signatory.
- 9. Supporting Voucher Number.

Illustration 6

Prepare Transfer Vouchers of Sunny Garments, Kanpur from the source vouchers based on the following transactions:

2012		₹
Jan 3	Purchased goods from M/s. Jim & Joney vide Bill No. 20	47,000
Jan. 8	Sold goods to M/s. Sita Ram vide Invoice No. 4171	13,980

Solution:

Sunny Garments, Kanpur	
Voucher No	Date: 3.1.2012 Amount (₹)
Debit : Purshases A/c	47,000
	47,000
Credit: M/s. Jim & Joney (Being goods purchased from M/s. Jim & Joney	47,000
vide Bill No. 20)	47,000
Sd/- Manager	Sd/- Accountant

Sunny Garments, Kar	ıpur
Voucher No	Date: 8.1.2012 Amount (₹)
Debit : M/s. Sita Ram	13,980
	13,980
Credit: Sales A/c	13,980
(Being the amount of credit sales vide Invoice No. 4171 to M/s. Sita Ram)	13,980
Sd/- Manager	Sd/- Accountant





Illustration 7

Prepare a transfer Voucher from the following supporting voucher.

Ratan & Sones			
Sale Invoice No. 121 To M/s. Naresh Brothers			
Qty.	Particulars	Rate (₹)	Amount (₹)
120 Nos.	Cricket balls	100	12,000
70 Nos.	Full size bat	1000	70,000
			82,000
Sd/- Ratan & Sons			

Solution:


Ratan & Sons		
Voucher	r No. 1 D	oate: 15.3.2012 Amount (₹)
Debit:	M/s. Naresh Brothers	82,000
		82,000
Credit:	Sales A/c (Being the credit sales vide	82,000
Invoice No. 121 to M/s. Naresh Broth		82,000
Sd/- Manage	r	Sd/- Accountant



ACCOUNTANCY

INTEXT QUESTIONS 5.3

- I. Which of the following statements is true and which is false?
 - i. For every transaction there will be two entries.
 - ii. 'One who gives is a debtor and one who receives is a creditor'.
 - iii. A system is called 'double entry system' because the two fold aspect of each transaction are recorded.
 - iv. The totals of debit entries on any day need not be equal to credit entries related to various accounts.
- II. Put a mark against each transaction in the column of correct type of voucher.





69





Journal and Other Subsidiary Books



Double Entry System

	Debit Vouchers	Credit Vouchers	Transfer Vouchers
1. Purchase furniture for cash			
2. Sale of goods for cash			
3. Sale of goods to Vikram			
4. Depreciation charged on Building			
5. Withdrew cash from Bank for office use.			

III. Multiple Choice Questions

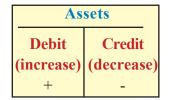
- i. Which English alphabet is similar to the shape of an account?
 - a) I
- b) T
- c) H
- d)D
- ii. How many sides does an account have?
 - a) One
- b) Two
- c) Three
- d) Four
- iii. Where are all the transactions of a particular account recorded?
 - a) Under the particular account b) Under any account
 - c) Under more than two accounts
- d) Under many accounts
- iv. Under how many heads accounts can be grouped under Modern System of accounting:
 - a) Two
- b) Three
- c) Four
- d) Five
- v. Treatment of assets account is similar to
 - a) Expenses
- b) Revenue
- c) Capital
- d) Liabilities



WHAT YOU HAVE LEARNT

- System under which both the changes in a transaction are recorded together, one change is debited while the other change is credited with equal amount is known as double entry system.
- Account is a head under which particular type of transactions classified and consolidated are recorded.
- Traditional classifications of the accounts are as: personal, real and nominal.
- On the basis of modern classification accounts are divided into assets, liabilities, revenue, expense and capital.
- Effects of debits and credits on various types of accounts.





Expenses			
Debit Credit			
(increase)	(decrease)		
+	-		

Capital Liabilities		Revenue			
Debit	Credit	Debit	Credit	Debit	Credit
(decrease)	(increase)	(decrease)	(increase)	(decrease)	(increase)
-	+	-	+	-	+

- Source Document and Vouchers: A document evidencing that an accounting event took place is called source document i.e. cash memo, invoice, receipt, Debit Note, Credit Note, Cheque and Pay-in slip.
- A voucher is documentary evidence in support of a transaction. They are cash voucher (Dr & Cr voucher) and transfer voucher for credit transaction.



TERMINAL EXERCISE

- 1. Define double entry system.
- 2. State various advantages of double entry system.
- 3. State the limitations of double entry system.
- 4. What is meant by an account?
- 5. Explain the modern classification of different types of Accounts.
- 6. State the fundamental rules, followed to record the changes (increase / decrease) in various accounts.
- 7. What is accounting voucher? Explain in brief different types of accounting vouchers.
- 8. Prepare debit vouchers from the following transactions:
 - i) Goods purchased for cash ₹1,50,000
 - ii) Cash paid to Raghav (creditor) ₹1,00,000
 - iii) Paid for office expense ₹15,000.
- 9. Prepare credit vouchers from the following transactions:
 - i) Additional capital introduced ₹2,00,000
 - ii) Compensation received from the Insurance company ₹50,000
 - iii) Drew cash for office from Bank ₹1,50,000
- 10. Prepare transfer vouchers from the following transactions:
 - i) Goods purchased from Mehta & Co. ₹25,000
 - ii) Sales return from customers ₹1,500
 - iii) Goods given as charity ₹3,000

MODULE - II

Journal and Other Subsidiary Books



Notes



Journal and Other Subsidiary Books



Double Entry System

₹

20,000

- 11. Prepare necessary accounting vouchers from the following transactions:
 - a) Goods sold to Salma on credit ₹8,000
 - b) Withdraw cash for personal use ₹5,000
 - c) Cash received from Bhoomi ₹15,000
 - d) Salary paid ₹5,000

Furniture purchased

- e) Depreciation charged ₹7,000
- f) Cash deposited into Bank ₹10,000
- 12. Put the following on the proper side of Furniture Account:

1	,
Furniture sold	12,000
Furniture again purchased	6,000
Furniture discarded	1,500
A part of furniture worth ₹ 500 was broken	500
From the following data, prepare proprietors Capital Account:	
	₹
Commenced business with Cash	30,000
Net loss as per Profit & Loss Account	4,000

Commenced business with Cash	30,000
Net loss as per Profit & Loss Account	4,000
Drawings during the year	5,000
Additional capital introduced during the year	3,000



13.

ANSWER TO INTEXT QUESTIONS

- 5.1 i) dual aspect ii) debtor & creditor iii) any alteration in an account iv) no guarantee
- 5.2 I. i) personal, real and nominal
 ii) capital, liabilities, expense, revenue and assets
 iii) assets, liabilities iv) debited, credited v) debit, credit
 - i) Wages Expense, ii) Building Asset, iii) Cash Asset,
 iv) Gupta (Supplier) Liability, v) Sharma Owner Capital
 vi) Sugam (Customer) Asset, vii) Interest received Revenue
 viii) Commission earned Revenue,
 - ix) Discount allowed Expense, x) Rent Paid Expense.
- **5.3** I. i. False ii. False iii. True iv. False
 - II. i. Debit ii) Credit iii) Transfer iv) Transfer v) Credit
 - $\mathbf{III.}$ i) b, ii) b, iii) a, iv) d, v) a.

ACTIVITY FOR YOU

• Draft a list of activities involving your monetary transactions of last week and prepare vouchers from those transactions (atleast ten).